
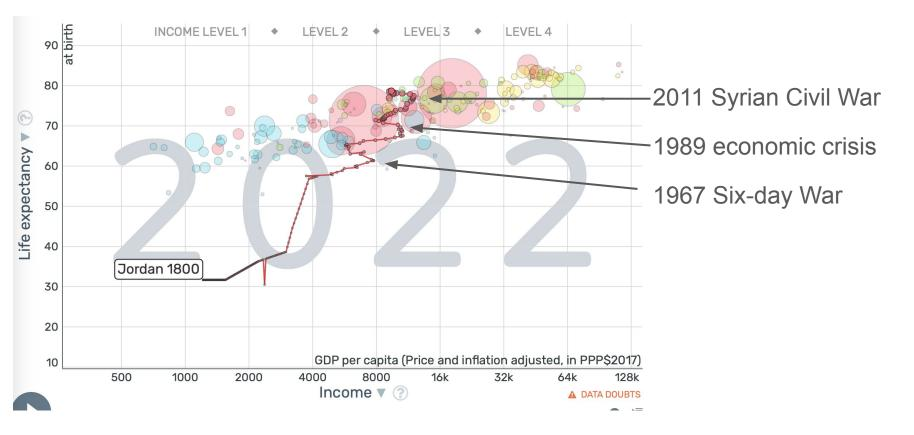
Health care system of Jordan under crisis

prepared by Daisuke Kido

About the country

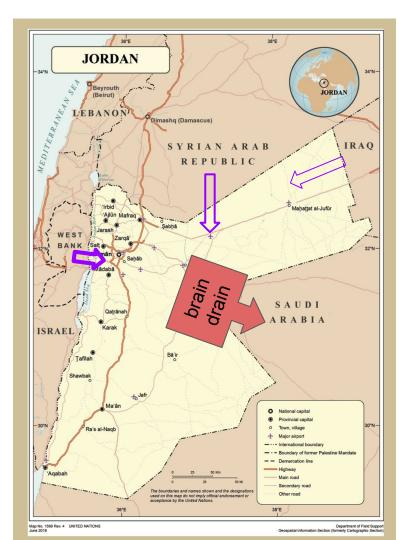


Income and Life Expectancy Transition



Migration Trend Affecting its Health System

- Influx from neighbouring countries shown in purple arrow
- Efflux of Medical providers shown in red box



70 years History of refugee in Jordan

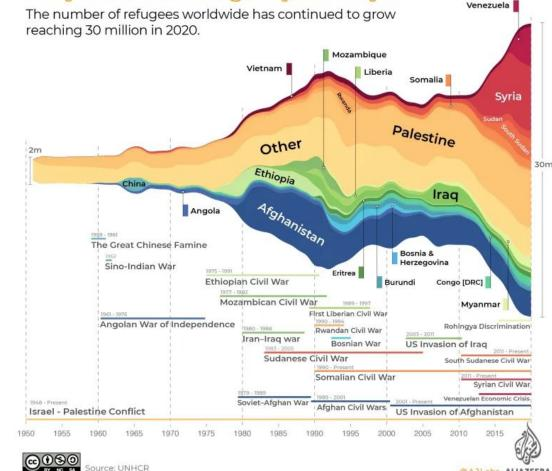
- Colonization in Palestine
- Civil wars in Sudan, Somalia, and Syria

caused huge influx in this country

https://www.aljazeera.com/news/20 21/6/20/infographic-world-refugee-d ay-journey

REFUGEES

70 years of refugee journeys



@AJLabs ALJAZEERA

How many refugees in Jordan?

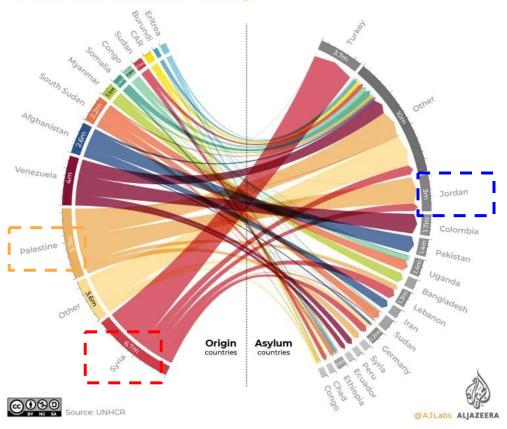
It hosts

- more than 2 million
 Palestinian refugees
- around 1 million
 refugees and asylum
 seekers mainly from
 Syria

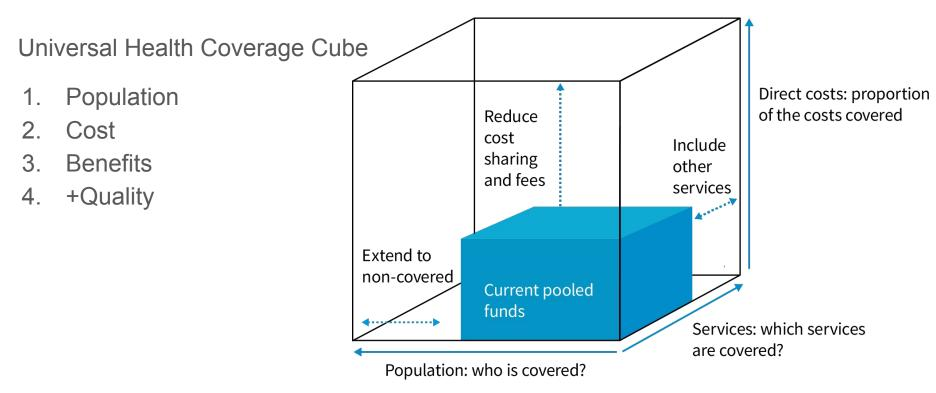
 \rightarrow 3M refugees out of 11M total population

REFUGEES

Total number of refugees in host countries today



Healthcare system Analysis



The UHC Cube

1. Population Coverage

Provider

- Government
- UNRWA, UNHCR etc.

Finance

- red: Tax
- green: Outside Jordan

			Population	<u>, 201</u>	Jordanian					
	Insurance agencies	Males	Females	Total	Males	Females	Total			
	*Ministry of Health	34.8	37.3	36.0	40.6	43.0	41.8			
	Royal Medical Services	33.4	33.1	33.3	39.1	38.2	38.6			
	University Hospitals	2.7	2.3	2.5	2.2	2.2	2.2			
	UNRWA	4.4	4.1	4.3	2.2	2.2	2.2			
	Private insurance	15.0	13.3	14.1	13.0	11.6	12.3			
	**Special Arrangements	5.1	5.4	5.3	0.0	0.0	0.0			
	other	3.6	3.9	3.7	2.4	2.6	2.5			
	Outside Jordan	1.1	0.6	0.8	0.5	0.2	0.4			
	Total	100.0	100.0	100.0	100.0	100.0	100.0			
То	tal Number of health insured	2664453	2606357	5270810	2282162	2262609	4544771			
hea	roportion of those with one alth insurance out of the total ** number of health insured	98.9	98.7	98.8	98.7	98.6	98.7			
Pr	oportion of health insured of the total population	53	58.2	55.5	67.8	69.7	68.7			

 Table 5: Percentage distribution of population with one health insurance by health insurance agency and gender, 2015.

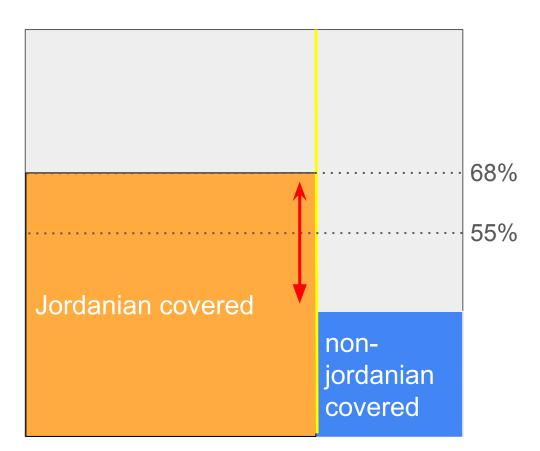
from Department of Statistics in Jordan

Coverage Gap

not covered

- refugees (out of camp)(DHS Further Analysis Reports)
- urban residents (informal work)
- lower wealth
- no internet access

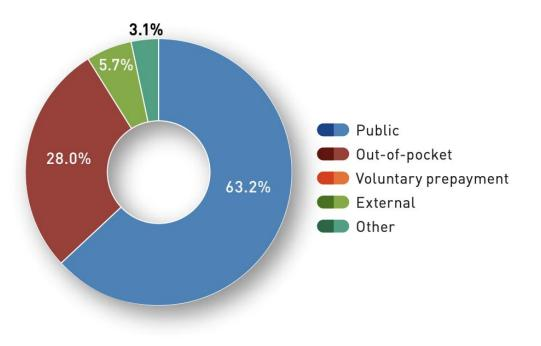
(Liu M, 2021)



2. Cost Coverage

WHO PAYS FOR HEALTH?

- relatively low
 percentage of
 out-of-pocket
 expenditure
- external support



Relatively low catastrophic payment

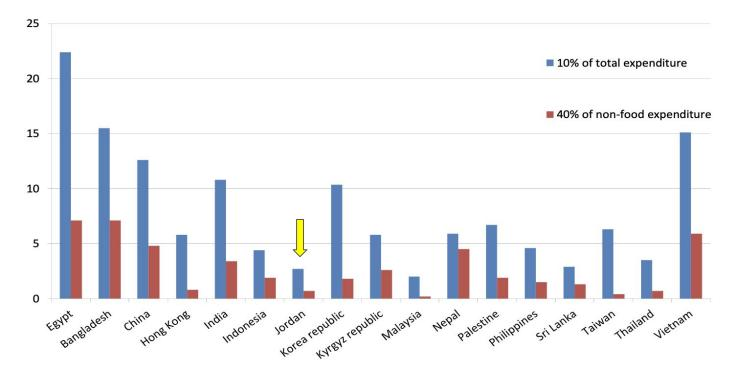
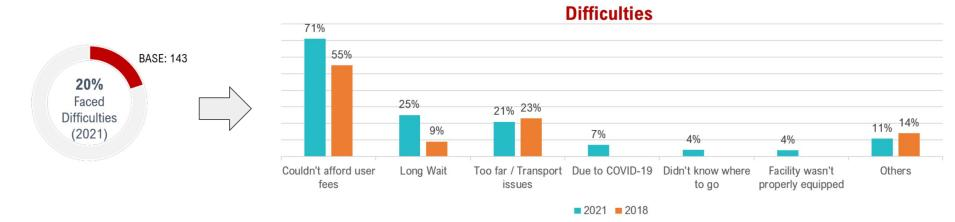


Figure 1. Incidence of catastrophic health payments across countries. Source: Authors' compilation based on the data from Van Doorslaer *et al.* (2007) [23]. (Rashad, A.S. etc. 2015)

3. Benefits coverage

	UHC effective coverage index	Met need for family planning with modern contracention	ital, peripartum stnatal care for	Antenatal, postpartum, and postnatal care for mothers	MCV1 coverage	DTP3 coverage	Diarrhoea treatment	LRI treatment	ART coverage	TB treatment	Acute lymphoid leukaemia treatment	Breast cancer treatment	Cervical cancer treatment	Uterine cancer treatment	Colon and rectum cancer treatment	IHD treatment	Stroke treatment	Diabetes treatment	CKD treatment	COPD treatment	Asthma treatment	Epilepsy treatment	Appendicitis treatment	Paralytic ileus and intestinal obstruction treatment
Japan	96	60	100	92	97	98	95	99	78	92	98	100	99	97	100	99	98	100	83	96	92	89	100	98
Jordan	70	57	47	54	81	89	100	93	50	92	38	75	63	82	61	75	83	53	38	79	62	76	99	93

Antenatal Care for Syrian refugee



Base = those who faced difficulties

medication availability for chronic conditions (Syrian)



Figure 27. Obtaining medication for Chronic Conditions

4. Quality -shortage of healthcare provider-

Table 2. Rates of healthcare providers per 10,000 residents by year

Provider	2012	2015
Physician Dentist	27.1	22.2
Dentist	10.0	7.1
Nurse	46.6	24.8
Pharmacist	16.3	12.7

Source: MOH annual report, 2015

About declining of nurse's number...

gender, work experience, and nursing role associated with intent to leave (Al Momani 2017)

Options for solving the issues

domestic

- Rechannelling the funds from Royal Court to the Civil Insurance Programme
- Sin tax

international

- Assisting the Government of Jordan by international community

(Yara 2020)

→Better Access, Financial protection, and Quality

Reference

WHO. (2023), Refugee and migrant health country profile Jordan

Department of Statistics Health Insurance in Jordan (2015), Analytical paper prepared according to the results of General Population and Housing Census 2015

DHS. (2020), Determinants of Health Insurance Coverage and Out-of-pocket Payments for Health Care in Jordan: Secondary Analysis of the 2017-18 JPFHS

Liu M, Luo Z, Zhou D, et al. Determinants of health insurance ownership in Jordan: a cross-sectional study of population and family health survey 2017–2018. BMJ Open2021;11:e038945.

Rashad, A.S.; Sharaf, M.F. Catastrophic Economic Consequences of Healthcare Payments: Effects on Poverty Estimates in Egypt, Jordan, and Palestine. *Economies* **2015**, *3*, 216-234.

Collaborators, GBD & Sahiledengle, Biniyam. (2020). Measuring universal health coverage based on an index of effective coverage of health services in 204 countries and territories, 1990-2019: a systematic analysis for the Global. The Lancet. 396.

Health Access and Utilization Survey (HAUS) Report 2021 Syrian segement, <u>https://reliefweb.int/report/jordan/unhcr-health-access-and-utilization-survey-access-healthcare-services-among-syrian</u>

Al Momani, M. (2017). Factors influencing public hospital nurses' intentions to leave their current employment in Jordan. *International Journal Of Community Medicine And Public Health*, *4*(6), 1847–1853.

Yara Halasa-Rappel, etc., 2020, Actuarial cost and fiscal impact of expanding the Jordan Civil Insurance Programme for health coverage to vulnerable citizens